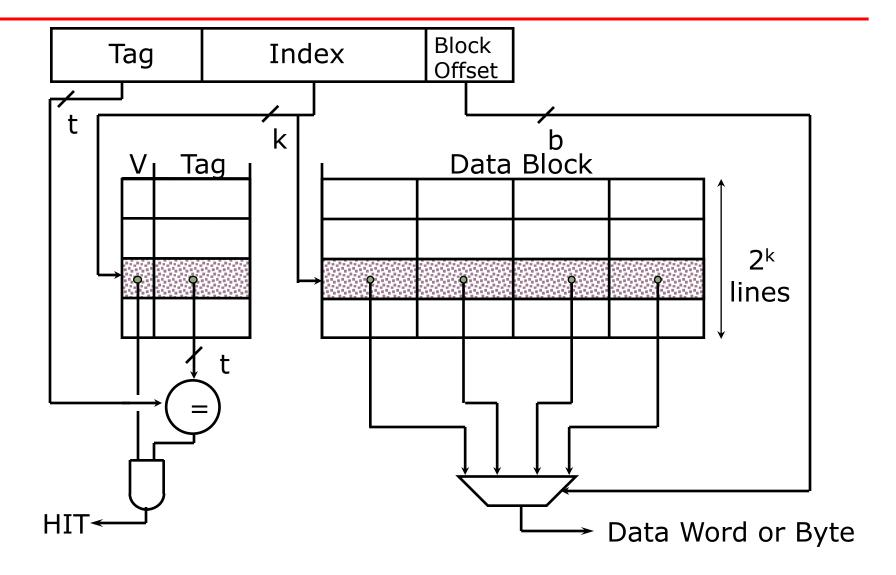
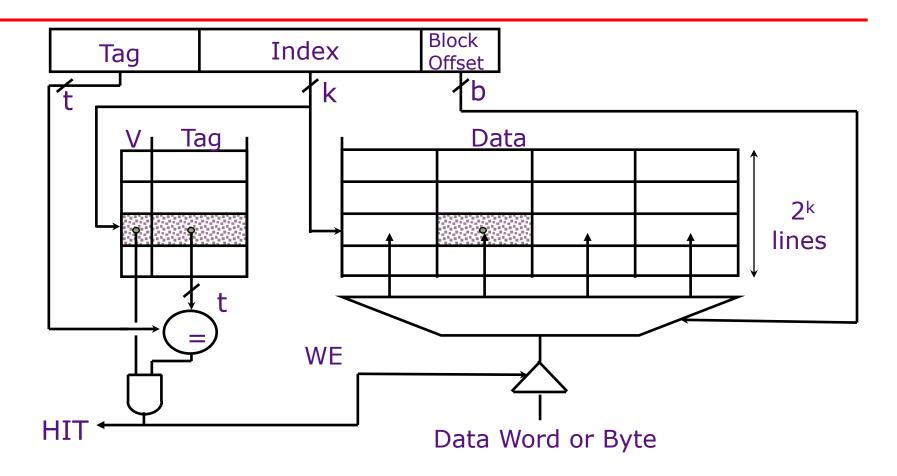
Advanced Memory Operations

Daniel Sanchez
Computer Science and Artificial Intelligence Laboratory
M.I.T.

Reminder: Direct-Mapped Cache



Write Performance



How does write timing compare to read timing?

Reducing Write Hit Time

Problem: Writes take two cycles in memory stage, one cycle for tag check plus one cycle for data write if hit

View: Treat as data dependence on micro-architectural value 'hit/miss'

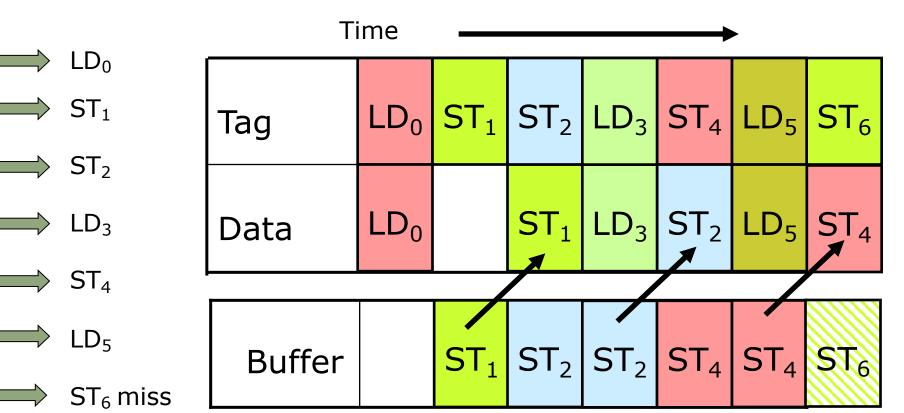
Solutions:

- Stall delivering data as fast as possible:
 - Circuit-level techniques (CAM tags) may allow one-cycle writes
- Speculate predicting hit with greedy data update:
 - Design data RAM that can perform read and write in one cycle
 - Restore old value after tag miss (abort)
- Speculate predicting miss with lazy data update:
 - Hold write data for store in single buffer ahead of cache
 - Write cache data during next idle data access cycle (commit)

Pipelined/Delayed Write Timing

Problem: Need to commit lazily saved write data

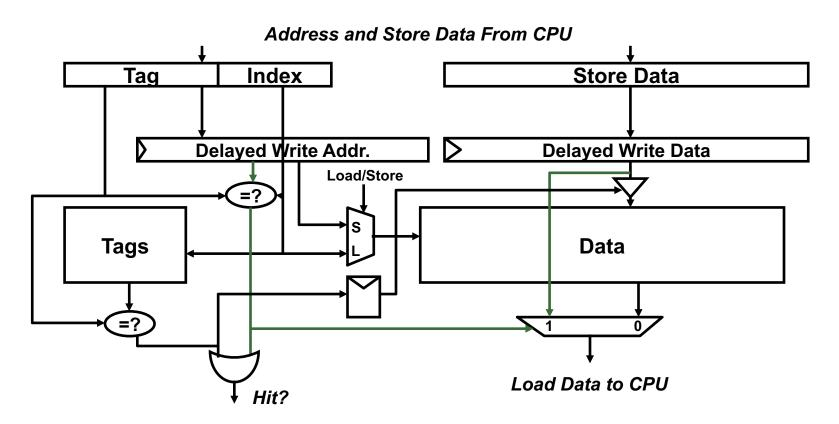
Solution: Write data during idle data cycle of next store's tag check



Pipelining Cache Writes

What if instruction needs data in delayed write buffer?

What is condition for bypass?



Write Policy Choices

Cache hit:

- Write-through: write both cache & memory
 - generally higher traffic but simplifies multi-processor design
- Write-back: write cache only (memory is written only when the entry is evicted)
 - a dirty bit per block can further reduce the traffic

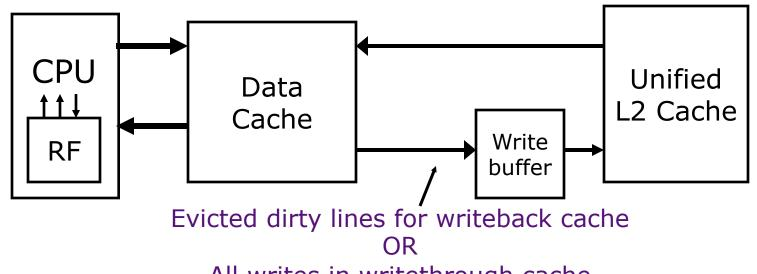
Cache miss:

- **No-write-allocate:** only write to main memory
- Write-allocate (aka fetch on write): fetch into cache

Common combinations:

- write-through and no-write-allocate
- write-back with write-allocate

Reducing Read Miss Penalty



All writes in writethrough cache

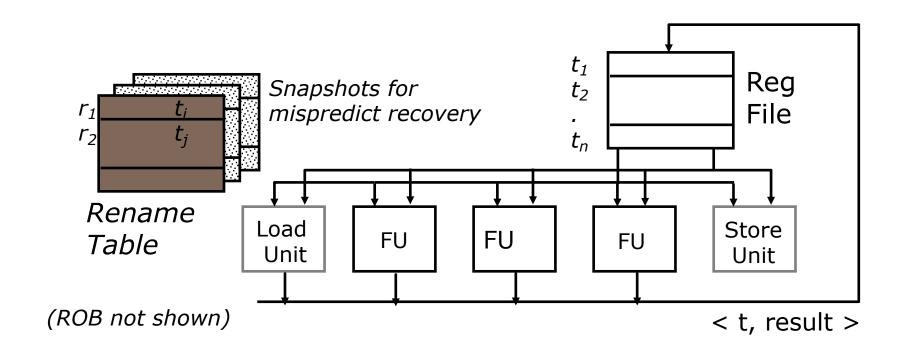
Problem: Write buffer may hold updated value of location needed by a read miss – RAW data hazard

Stall: On a read miss, wait for the write buffer to go empty

Bypass: Check write buffer addresses against read miss addresses, if no match, allow read miss to go ahead of writes, else, return value in write buffer

O-o-O With Physical Register File

(MIPS R10K, Alpha 21264, Pentium 4)



We've handled the register dependencies, but what about memory operations?

Speculative Loads / Stores

- Problem: Just like register updates, stores should not permanently change the architectural memory state until after the instruction is committed
- Choice: Data update policy: greedy or lazy?
 Lazy: Add a speculative store buffer, a structure to lazily hold speculative store data.
- Choice: Handling of store-to-load data hazards: stall, bypass, speculate...?

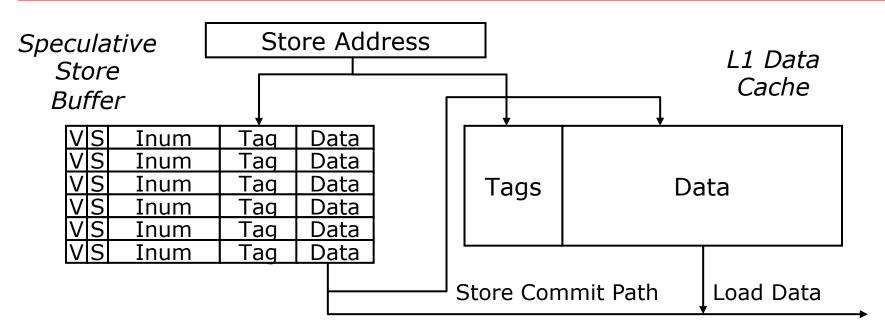
Bypass: ...

Store Buffer Responsibilities

- Lazy store of data: Buffer new data values for stores
- Commit/abort: The data from the oldest instructions must either be committed to memory or forgotten
- Bypass: Data from older instructions must be provided (or forwarded) to younger instructions before the older instruction is committed

Commits are generally done in order - why?

Store Buffer – Lazy data management



- On store execute:
 - mark valid and speculative; save tag, data, and instruction number
- On store commit:
 - clear speculative bit and eventually move data to cache
- On store abort:
 - clear valid bit

Store Buffer - Bypassing

Load Address

What fields must be examined for bypassing?

٧	S	Inum	Tag	Data
٧	S	Inum	Tag	Data
٧	S	Inum	Tag	Data
٧	S	Inum	Tag	Data
٧	S	Inum	Tag	Data
٧	S	Inum	Tag	Data
	> > > > >	>>> >>> >>> >>> >>> >>> >>> >>> >>> >>	VS Inum VS Inum VS Inum VS Inum	VS Inum Tag

- If data in both store buffer and cache, which should we use?
- If same address in store buffer twice, which should we use?
- Calculating entry needed in the store buffer can be considered a dependence on the index needed to access the store buffer. So store buffer bypassing can be managed speculatively by building a simple predictor that guesses that the specific entry in the store buffer the load needs. So what happens if we guessed the wrong entry?

Memory Dependencies

For registers, we used tags or physical register numbers to determine dependencies. What about memory operations?

When is the load dependent on the store?

Does our ROB know this at issue time?

In-Order Memory Queue

sw x1, (x2) lw x3, (x4)

Stall naively:

- Execute all loads and stores in program order
- => Load and store cannot start execution until all previous loads and stores have completed execution
- Can still execute loads and stores speculatively, and out-oforder with respect to other instructions

Conservative O-o-O Load Execution

sw x1, (x2) lw x3, (x4)

Stall intelligently:

- Split execution of store instruction into two phases: address calculation and data write
- Can execute load before store, if addresses known and x4 != x2
- Each load address compared with addresses of all previous uncommitted stores (can use partial conservative check, e.g., bottom 12 bits of address)
- Don't execute load if any previous store address not known

(MIPS R10K, 16 entry address queue)

Address Speculation

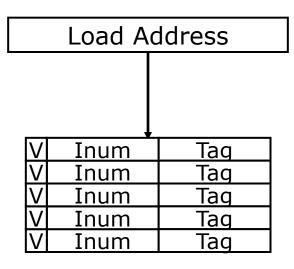
- 1. Guess that x4 != x2, and execute load before store address known
- 2. If x4 != x2 commit...
- 3. But if x4==x2, squash load and *all* following instructions
 - To support squash we need to hold all completed but uncommitted load/store addresses/data in program order

How do we resolve the speculation, i.e., detect when we need to squash?

Speculative Load Buffer

Speculation check:

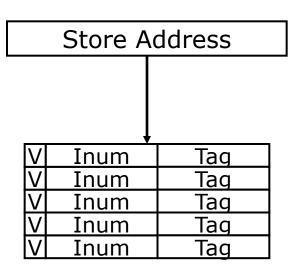
Detect if a load has executed before an earlier store to the same address – missed RAW hazard Speculative Load Buffer



- On load execute:
 - mark entry valid, and set instruction number and address tag.
- On load commit:
 - clear valid bit
- On load abort:
 - clear valid bit

Speculative Load Buffer

Speculative Load Buffer



- If data in load buffer with instruction younger than store:
 - Speculative violation abort!
 - => Large penalty for inaccurate address speculation

Does tag match have to be perfect?

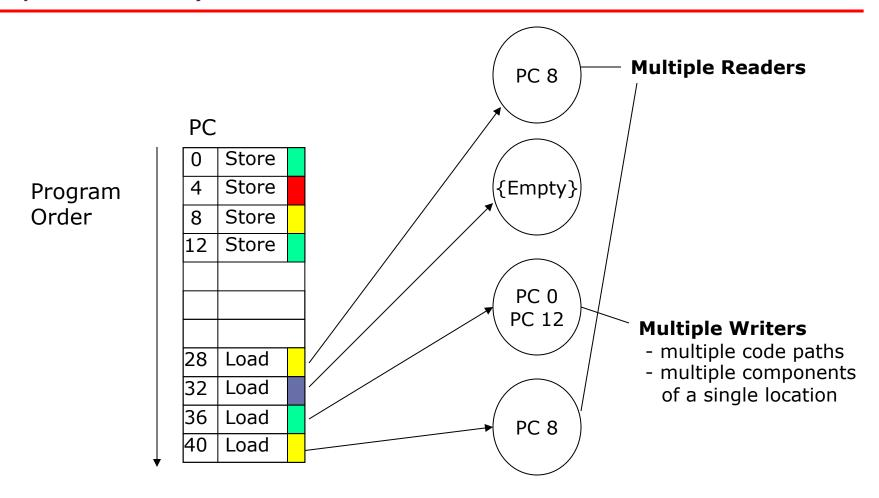
How do we reduce the chance of mis-speculation?

Memory Dependence Prediction (Alpha 21264)

- 1. Guess that x4 != x2 and execute load before store
- 2. If later find x4==x2, squash load and all following instructions, but mark load instruction as *store-wait*
- Subsequent executions of the same load instruction will wait for all previous stores to complete
- Periodically clear store-wait bits

Notice the general problem of predictors that learn something but can't unlearn it

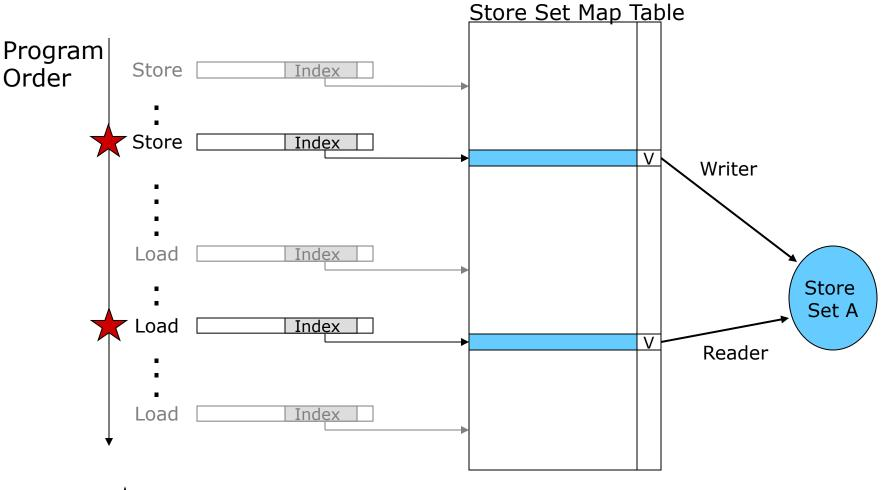
Store Sets (Alpha 21464)



Memory Dependence Prediction using Store Sets

- A load must wait for any stores in its store set that have not yet executed
- The processor approximates each load's store set by initially allowing naïve speculation and recording memory-order violations

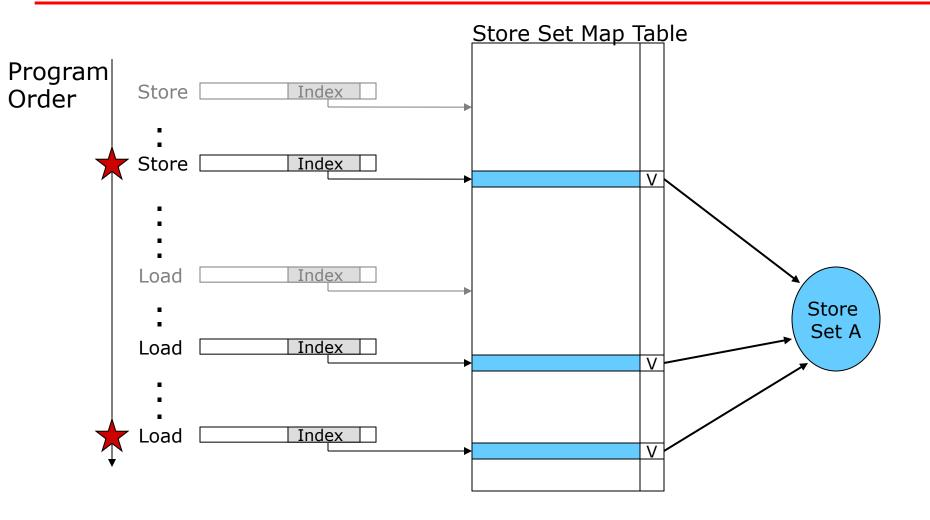
The Store Set Map Table



October 11, 2023 MIT 6.5900 Fall 2023 L10-23

- Store/Load Pair causing Memory Order Violation

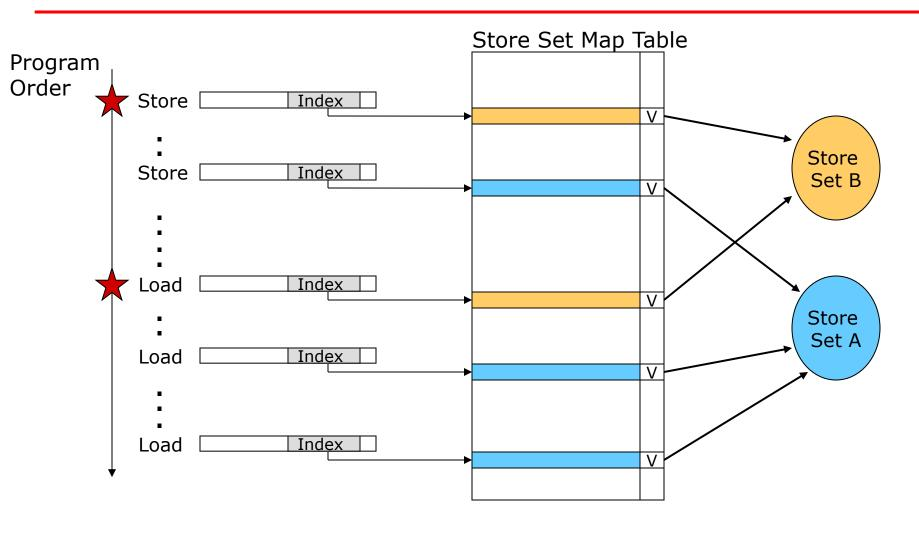
Store Set Sharing for Multiple Readers





- Store/Load Pair causing Memory Order Violation

Store Set Map Table, cont.





- Store/Load Pair causing Memory Order Violation

Prefetching

- Execution of a load 'depends' on the data it needs being in the cache...
- Speculate on future instruction and data accesses and fetch them into cache(s)
 - Instruction accesses easier to predict than data accesses
- Varieties of prefetching
 - Hardware prefetching
 - Software prefetching
 - Mixed schemes
- How does prefetching affect cache misses?

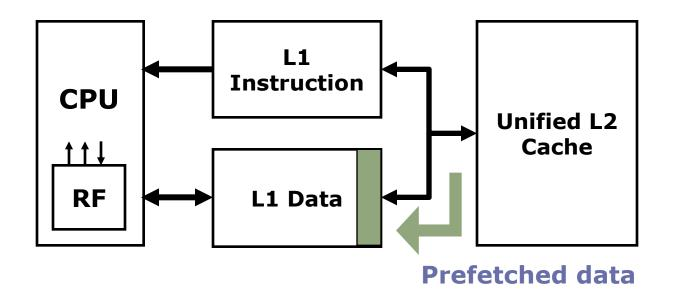
Compulsory

Conflict

Capacity

Issues in Prefetching

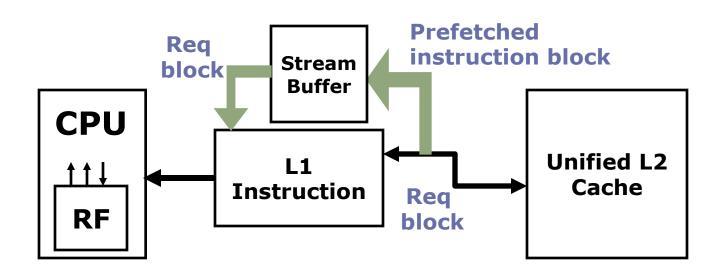
- Usefulness should produce hits
- Timeliness not late and not too early
- Cache and bandwidth pollution



Hardware Instruction Prefetching

Instruction prefetch in Alpha AXP 21064

- Fetch two blocks on a miss; the requested block (i) and the next consecutive block (i+1)
- Requested block placed in cache, and next block in instruction stream buffer
- If miss in cache but hit in stream buffer, move stream buffer block into cache and prefetch next block (i+2)



Hardware Data Prefetching

- Prefetch-on-miss:
 - -Prefetch b + 1 upon miss on b
- One Block Lookahead (OBL) scheme
 - -Initiate prefetch for block b + 1 when block b is accessed
 - -Why is this different from doubling block size?
 - -Can extend to N-block lookahead (called *stream prefetching*)
- Strided prefetch
 - -If observe sequence of accesses to block b, b+N, b+2N, then prefetch b+3N etc.

Example: IBM Power 5 [2003] supports eight independent streams of strided prefetch per processor, prefetching 12 lines ahead of current access

Good Luck on Quiz 1!

Next lecture: Multithreading