Directory-Based Cache Coherence

Daniel Sanchez
Computer Science and Artificial Intelligence Lab
M.I.T.

Maintaining Cache Coherence

It is sufficient to have hardware such that

- only one processor at a time has write permission for a location
- no processor can load a stale copy of the location after a write

⇒ A correct approach could be:

write request:

The address is *invalidated* in all other caches *before* the write is performed

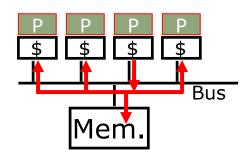
read request:

If a dirty copy is found in some cache, a write-back is performed before the memory is read

Directory-Based Coherence

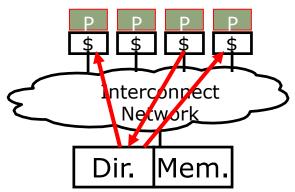
[Censier and Feautrier, 1978]

Snoopy Protocols



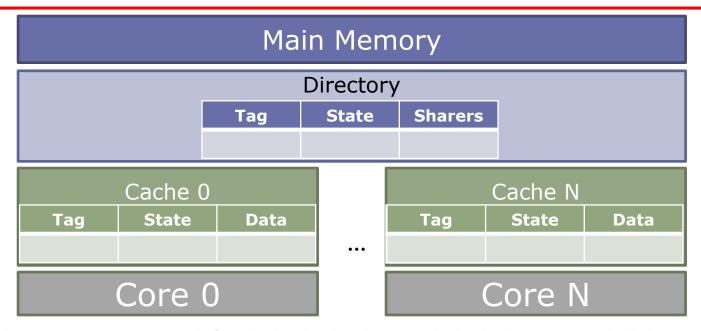
- Snoopy schemes broadcast requests over memory bus
- Difficult to scale to large numbers of processors
- Requires additional bandwidth to cache tags for snoop requests

Directory Protocols



- Directory schemes send messages to only those caches that might have the line
- Can scale to large numbers of processors
- Requires extra directory storage to track possible sharers

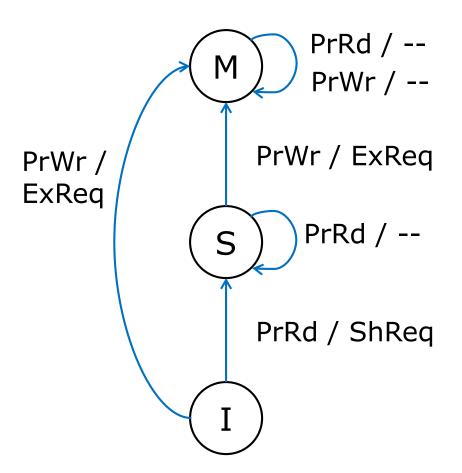
An MSI Directory Protocol



- Cache states: Modified (M) / Shared (S) / Invalid (I)
- Directory states:
 - Uncached (Un): No sharers
 - Shared (Sh): One or more sharers with read permission (S)
 - Exclusive (Ex): A single sharer with read & write permissions (M)
- Transient states not drawn for clarity; for now, assume no racing requests

MSI Protocol: Caches (1/3)

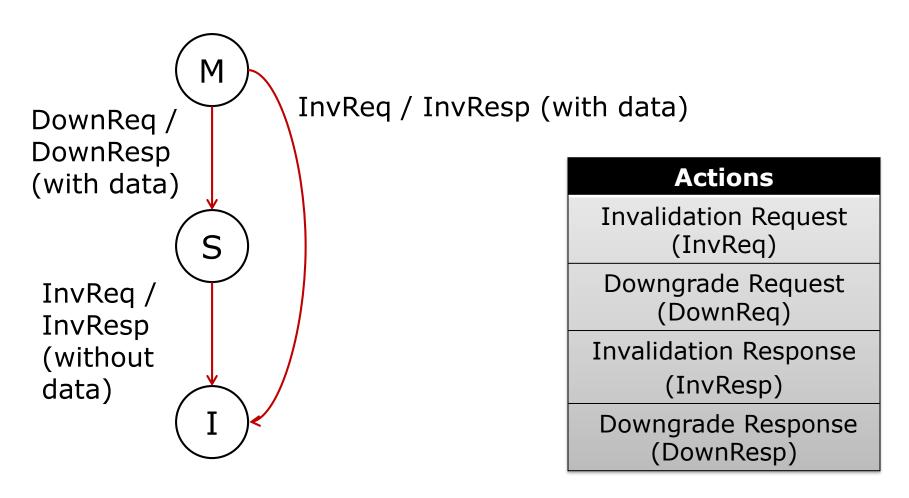
Transitions initiated by processor accesses:



Actions Processor Read (PrRd) Processor Write (PrWr) Shared Request (ShReq) Exclusive Request (ExReq)

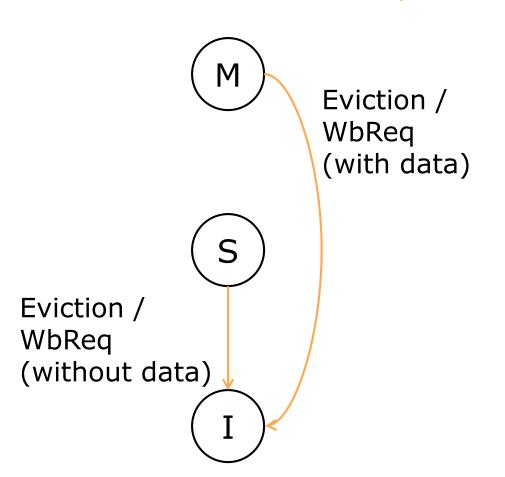
MSI Protocol: Caches (2/3)

Transitions initiated by directory requests:



MSI Protocol: Caches (3/3)

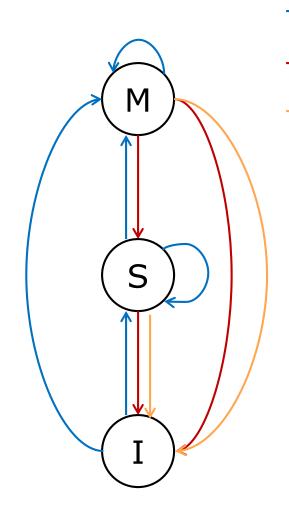
Transitions initiated by evictions:



Actions

Writeback Request (WbReq)

MSI Protocol: Caches



- → Transitions initiated by processor accesses
- ---> Transitions initiated by directory requests
- ---> Transitions initiated by evictions

MSI Protocol: Directory (1/2)

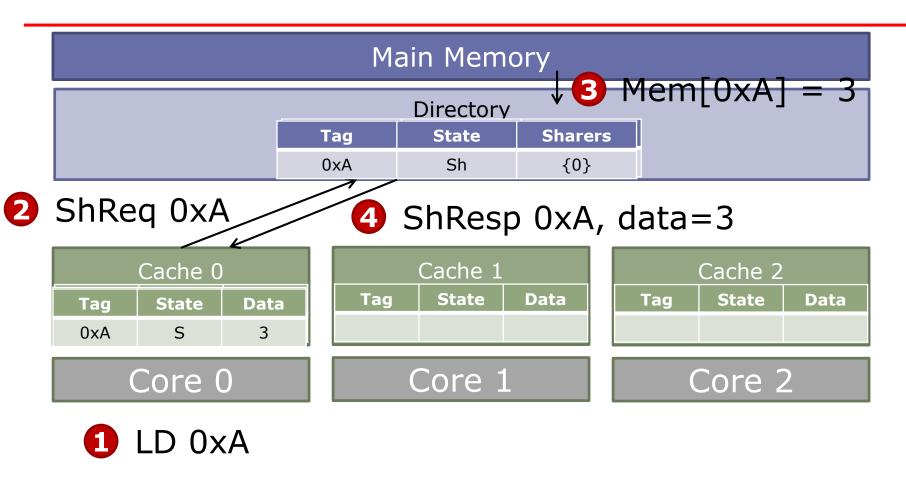
Transitions initiated by data requests:

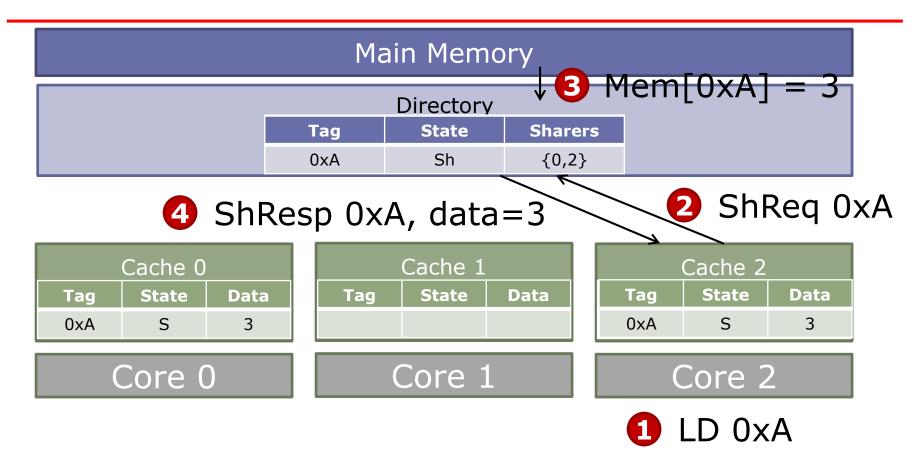
```
ExReq / Sharers = {P}; ExResp
          ShReq / Down(Sharer); Sharers = Sharer + {P}; ShResp
        ExReq / Inv(Sharers - {P}); Sharers = {P}; ExResp
            ShReq / Sharers = Sharers + {P}; ShResp
        ShReq / Sharers = {P}; ShResp
```

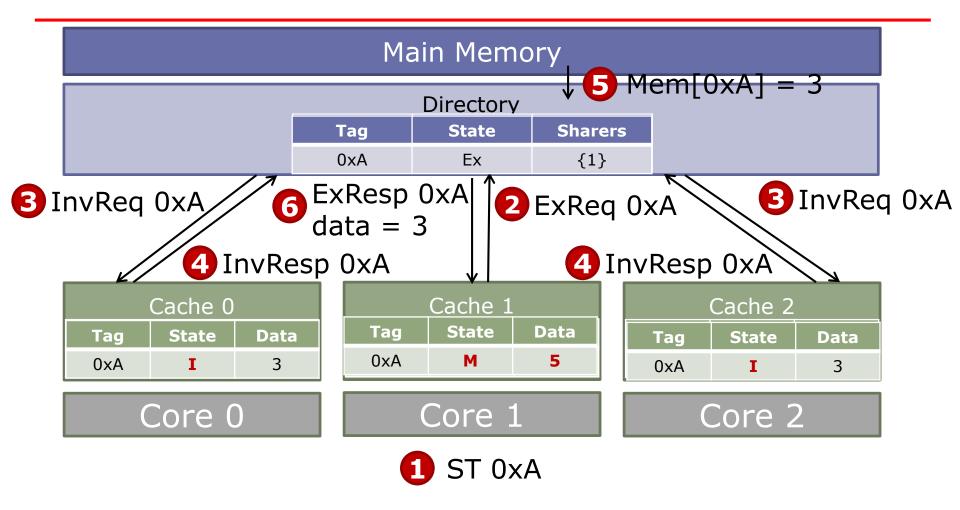
MSI Protocol: Directory (2/2)

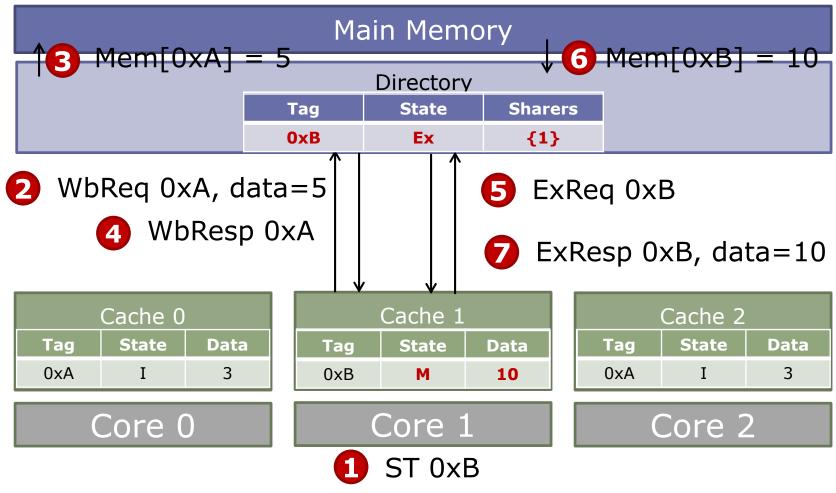
Transitions initiated by writeback requests:

```
WbReq / Sharers = {}; WbResp
         WbReq && |Sharers| > 1 /
         Sharers = Sharers - {P}; WbResp
      WbReq && |Sharers| == 1 /
      Sharers = {}; WbResp
```









Why are 0xA's wb and 0xB's req serialized? Possible solutions?

Miss Status Holding Register

MSHR – Holds load misses and writes outside of cache

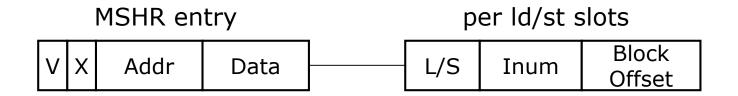
MSHR entry



- On eviction/writeback
 - No free MSHR entry: stall
 - Allocate new MSHR entry
 - When channel available send WBReq and data
 - Deallocate entry on WBResp

Miss Status Holding Register

MSHR – Holds load misses and writes outside of cache



On cache load miss

- No free MSHR entry: stall
- Allocate new MSHR entry
- Send ShReq (or ExReq)
- On *Resp forward data to CPU and cache
- Deallocate MSHR

Miss Status Holding Register

MSHR – Holds load misses and writes outside of cache

MSHR entry per ld/st slots Block Addr V L/S Data Inum Offset Block L/S V Inum Offset Block L/S V Inum Offset On cache load miss

- Look for matching address in MSHRs
 - If not found
 - If no free MSHR entry: stall
 - Allocate new MSHR entry and fill in
 - If found, just fill in per ld/st slot
- Send ShReq (or ExReq)
- On *Resp forward data to CPU and cache
- Deallocate MSHR

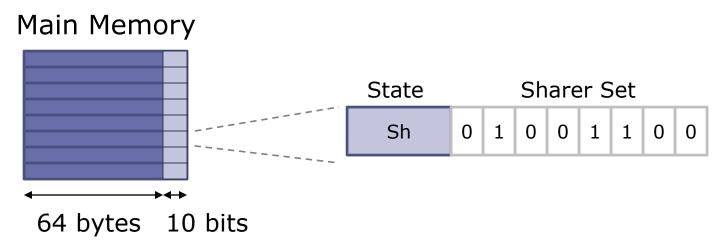
Per ld/st slots allow servicing multiple requests with one entry

Directory Organization

- Requirement: Directory needs to keep track of all the cores that are sharing a cache block
- Challenge: For each block, the space needed to hold the list of sharers grows with number of possible sharers...

Flat, Memory-based Directories

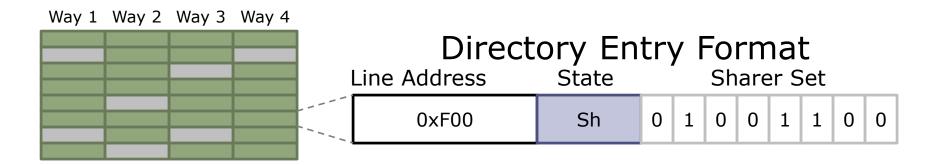
- Dedicate a few bits of main memory to store the state and sharers of every line
- Encode sharers using a bit-vector



- √ Simple
- * Slow
- Very inefficient with many processors (~P bits/line)

Sparse Full-Map Directories

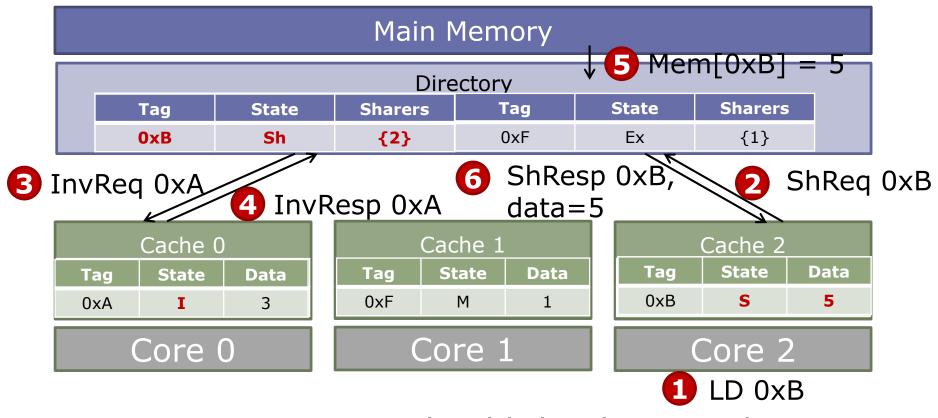
- Not every line in the system needs to be tracked only those in private caches!
- Idea: Organize directory as a cache



- ✓ Low latency, energy-efficient
- ★ Bit-vectors grow with # cores → Area scales poorly
- **×** Limited associativity → Directory-induced invalidations

Directory-Induced Invalidations

- To retain inclusion, must invalidate all sharers of an entry before reusing it for another address
- Example: 2-way set-associative sparse directory



How many entries should the directory have?

Inexact Representations of Sharer Sets

Coarse-grain bit-vectors (e.g., 1 bit per 4 cores)

Sharer Set 0 0 0 0 0 0 0 0 0 0 0 0

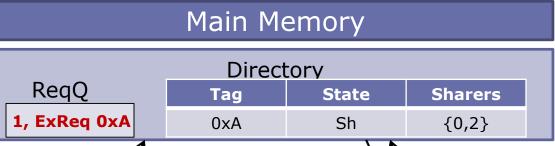
 Limited pointers: Maintain a few sharer pointers, on overflow mark 'all' and broadcast (or invalidate another sharer)



- Allow false positives (e.g., Bloom filters)
- ✓ Reduced area & energy
- Overheads still not scalable (these techniques simply play with constant factors)
- ➤ Inexact sharers → Broadcasts, invalidations or spurious invalidations and downgrades

Protocol Races

- Directory serializes multiple requests for the same address
 - Same-address requests are queued or NACKed and retried
- But races still exist due to conflicting requests
- Example: Upgrade race



Caches 0 and 1 issue simultaneous ExReqs
Directory starts serving cache 0's ExReq, queues cache 1's



Cache 0

Tag State Data

0xA S->M 3

Core 0

Core 0 Co ST 0xA 11 S

Cache 1
Tag State Data
0xA S->M 3

Core 1

1 ST 0xA

Cache 1 expected ExResp, but got InvReq!

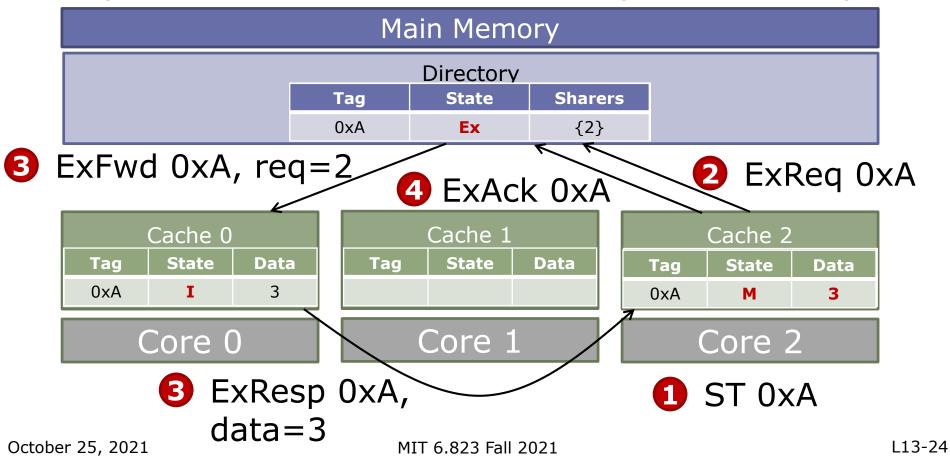
Cache 1 should transition from S->M to I->M and send InvResp

October 25, 2021

MIT 6.823 Fall 2021

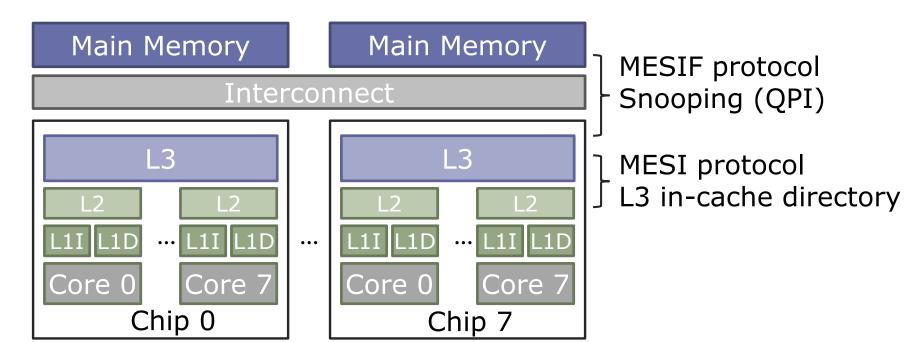
Extra Hops and 3-Hop Protocols Reducing Protocol Latency

- Problem: Data in another cache needs to pass through the directory, adding latency
- Optimization: Forward data to requester directly



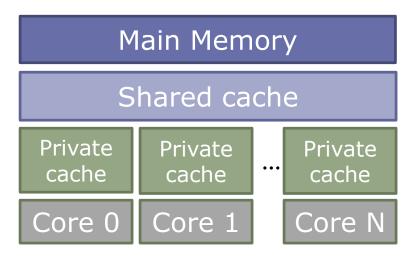
Coherence in Multi-Level Hierarchies

- Can use the same or different protocols to keep coherence across multiple levels
- Key invariant: Ensure sufficient permissions in all intermediate levels
- Example: 8-socket Xeon E7 (8 cores/socket)



In-Cache Directories

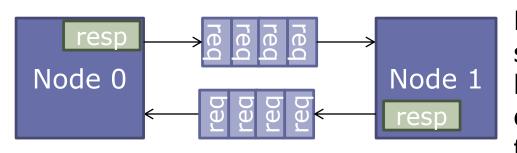
- Common multicore memory hierarchy:
 - 1+ levels of private caches
 - A shared last-level cache
 - Need to enforce coherence among private caches
- Idea: Embed the directory information in shared cache tags
 - Shared cache must be inclusive



- ✓ Avoids tag overheads & separate lookups
- * Can be inefficient if shared cache size >> sum(private cache sizes)

Avoiding Protocol Deadlock

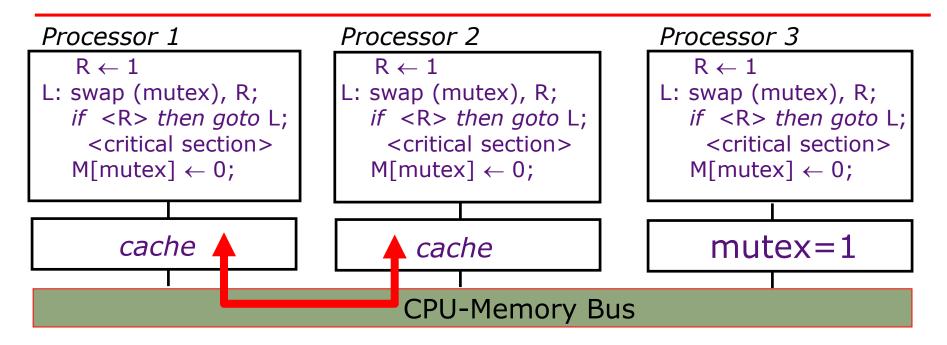
 Protocols can cause deadlocks even if network is deadlock-free! (more on this later)



Example: Both nodes saturate all intermediate buffers with requests to each other, blocking responses from entering the network

- Solution: Separate virtual networks
 - Different sets of virtual channels and endpoint buffers
 - Same physical routers and links
- Most protocols require at least 2 virtual networks (for requests and replies), often >2 needed

Coherence and Synchronization



Cache coherence protocols will cause mutex to ping-pong between P1's and P2's caches.

Ping-ponging can be reduced by first reading the mutex location (non-atomically) and executing a swap only if it is found to be zero (test&test&set).

Implementing Atomic Instructions

 In general, an atomic read-modify-write instruction requires two memory operations without intervening memory operations by other processors

- Implementation options:
 - With snoopy coherence, lock the bus → expensive
 - With directory-based coherence, lock the line in the cache (prevent invalidations or evictions until atomic op finishes)
 → complex
- Modern processors often use

load-reserve store-conditional

Load-reserve & Store-conditional

Special register(s) to hold reservation flag and address, and the outcome of store-conditional

```
Load-reserve R, (a):

<flag, adr> \leftarrow <1, a>;

R \leftarrow M[a];
```

```
Store-conditional (a), R:

if <flag, adr> == <1, a>

then cancel other procs'

reservation on a;

M[a] \leftarrow <R>;

status \leftarrow succeed;

else status \leftarrow fail;
```

If the cache receives an invalidation to the address in the reserve register, the reserve bit is set to 0

- Several processors may reserve 'a' simultaneously
- These instructions are like ordinary loads and stores with respect to the bus traffic

Load-Reserve/Store-Conditional

Swap implemented with Ld-Reserve/St-Conditional

```
# Swap(R1, mutex):
```

```
L: Ld-Reserve R2, (mutex)
St-Conditional (mutex), R1
if (status == fail) goto L
R1 <- R2
```

Performance: Load-reserve & Store-conditional

The total number of coherence transactions is not necessarily reduced, but splitting an atomic instruction into load-reserve & store-conditional:

- increases utilization (and reduces processor stall time), especially in splittransaction buses and directories
- reduces cache ping-pong effect because processors trying to acquire a semaphore do not have to perform stores each time

Thank you!

Next Lecture: Consistency and Relaxed Memory Models